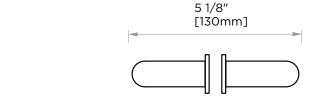




NICE COLLECTION

DOUBLE SHOWER DOOR HANDLE

1707818



PRODUCT NAME: DOUBLE SHOWER

DOOR HANDLE

PRODUCT CODE: 1707818

MATERIAL: All-brass construction

KEY FEATURES: Contemporary design.

Soft, curved brass with

thin rosettes

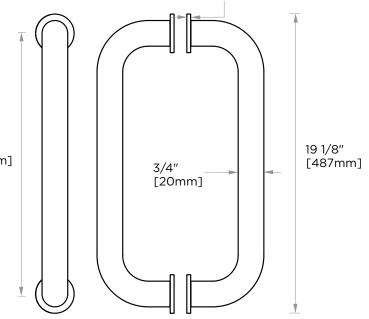
STOCKED

FINISHES:

Polished Chrome (99)

a chiomic (55)

18" [457mm] e. site for



1/8" [3mm]

SPECIAL FINISHES

26 options available.

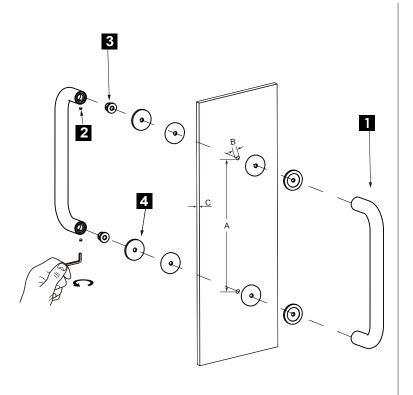
Please see our website for

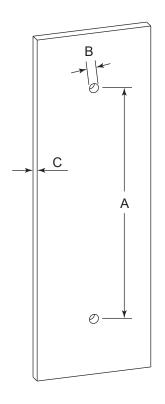
AVAILABLE: full list samples

WARRANTY:

Lifetime Limited (Residential Use) One Year (Commercial Use)

NOTE: Dimensions and specifications are subject to change without notice.





HANDLES INFO

Components Included			
1	Handle	X1	
2	Set Screw M6	X2	
3	Fixing Bracket X2		
4	Rubber Gasket	X4	

Mounting Kits Included			
	X1	Allen Key	

GLASS INFO

	Glass Hole C-C Distance		
A	8"/203mm	8"Shower Door Handle	
	12"/305mm	12"Shower Door Handle	
	18"/457mm	18"Shower Door Handle	
	24"/610mm	24"Shower Door Handle	
	36"/914mm	36"Shower Door Handle	
В	1/2" (12mm)	Glass Hole Diameter	
С	6-12mm	Glass Thickness	

* Can be used with extension kit for thicker doors

NOTE: Dimensions and specifications are subject to change without notice.