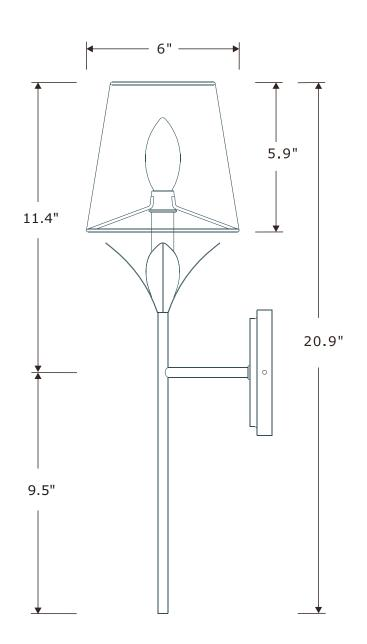





ASSEMBLY INSTRUCTION MODEL # 531-MT





All electrical components must be installed by a licensed electrician in accordance with the National Electric Code and the appropriate local electrical codes.



You will need 1 - Candelabra Base Bulb 40 Watts Recommended 60 Watts Max.

USE LED BULBS FOR EXTENDED USE THIS FIXTURE IS DAMP RATED

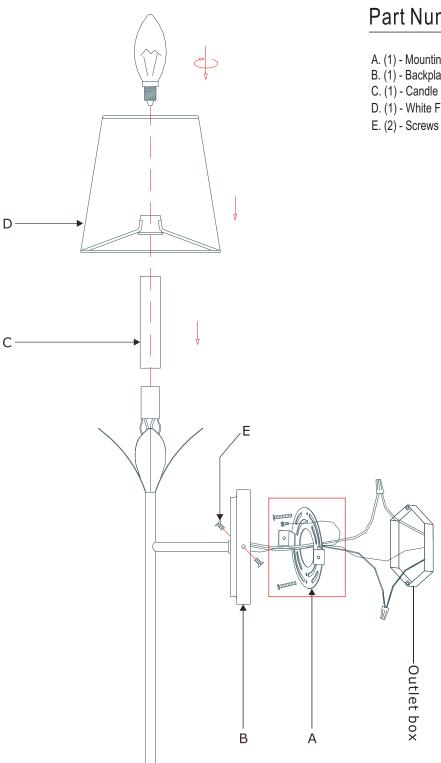
How to Install

- 1. Install the mounting plate onto the outlet box.
- 2. Place the backplate over the mounting plate and secure with the screws.
- Place the candle sleeve over the socket and slide the fabric shade over the candle sleeve.
- 4. Install the bulb onto the socket.





PART NUMBER MODEL # 531-MT



Part Number

- A. (1) Mounting Hardware
- B. (1) Backplate(W4.9", H0.9") #XRE531MTBKP4.9IN
- C. (1) Candle Sleeve(W0.87",H3.9") #XRE531MTCDL0.87IN
- D. (1) White Fabric Shade #XRE531SHA6IN